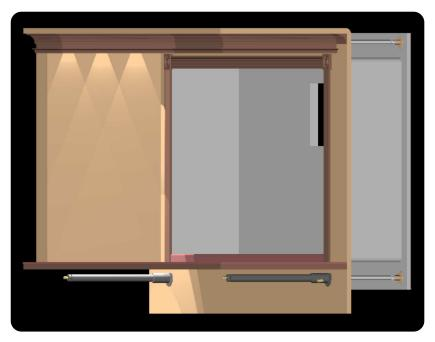
The HWH® SpaceMaker® Four-Cylinder Hydraulic Room Extension

(with HWH® Synchronizing Cylinder)



Features and Benefits

- Mechanism is light weight minimizing the overall weight of the RV. (Entire mechanism weighs only 49.18 lbs., including pump weight.)
- Shares components with the HWH Leveling System Weight Savings.
- Extends a 10'5" room out 20 inches.
- Utilizes HWH's patented synchronizing cylinder technology. (Synchronizes the four cylinders for smooth, even extension & retraction).
 The HWH Synchronizing Cylinder doesn't need to be located between the extension cylinders, thus leaving space between the extension cylinders open.
- Cylinders are hydraulically powered with the use of a momentary switch.
- Allows the underside of the room to be smooth.
- Equipped with an alternate room retracting mechanism. (For use, in the event of an electric or hydraulic failure.)
- Built with the same high quality construction & materials as HWH Leveling Systems. (Designed to withstand the environment and hold up over time.)

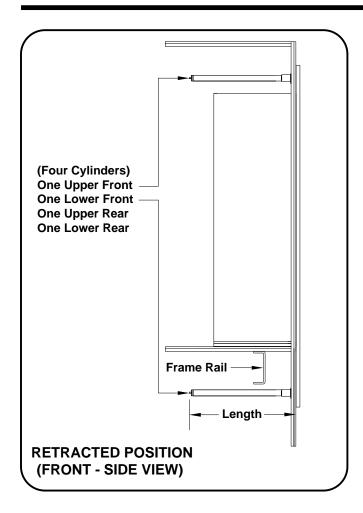


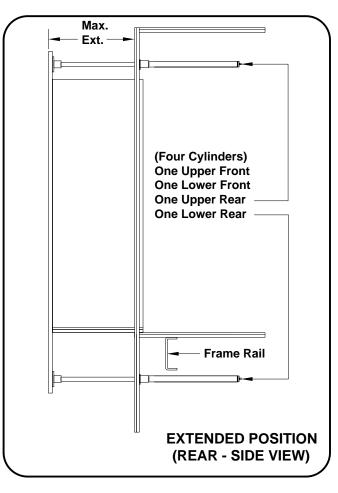


(On I-80, Exit 267 South) | 2096 Moscow Road | Moscow, Iowa 52760 | Phone: (800)321-3494 or (563)724-3396 | Fax: (563)724-3408

SPECIFICATIONS

The HWH® SpaceMaker®: Four Cylinder Room Extension (w/Synch. Cyl.)





NOTE: SPECIFICATIONS VARY FOR DIFFERENT MODELS.

	TO TO THE PROPERTY OF THE PROP	
SPECIFICATIONS FOR S	HOWN MODEL	
WEIGHTS (lbs.)		
Mechanism Assembly	Four Cylinders) 18.7	2
Synchronizing Cylinder	16.2	6
Pump *	14.2	0
Gross Weight *	49.1	8
DIMENSIONS (in.)		
Length (Retracted)	25.4	2
Max. Extension of Ro	om 20.5	0
LOAD (lbs.)	2,000.0	0
FORCE of CYLINDER (bs.)	_
Max. Extending	2,000.0	0
Max. Retracting	2,000.0	0
PRIMARY APPLICATION		
Any Suitable Room	Interior / Below Floo	r

^{*} If coach is equipped with an HWH Leveling System, pump is included.