The HWH® SpaceMaker® Single-Cylinder Hydraulic Generator Extension



Features and Benefits

- Mechanism is light weight, minimizing the overall weight of the RV.
- Extension cylinder is hydraulically powered with the use of a momentary switch.
- Shares components with the HWH Leveling System weight savings.
- Single cylinder mechanism can handle a load of 800 pounds.
- Cylinder extends up to 35 inches.
- Built with the same high quality construction & materials as HWH Leveling Systems.
- Designed to wisthstand the environment and hold up over time.

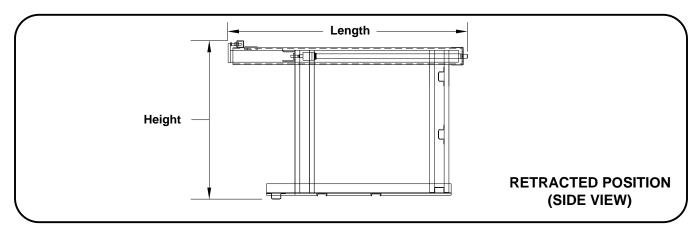


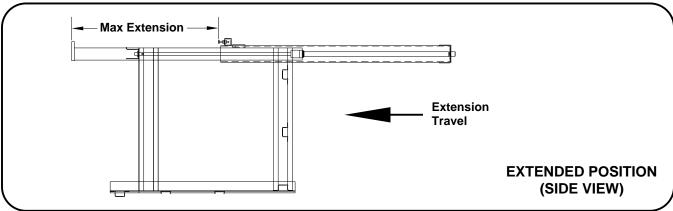


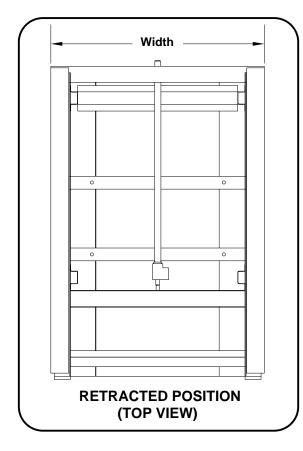
(On I-80, Exit 267 South) 2096 Moscow Road | Moscow, Iowa 52760 | Phone: (800)321-3494 or (563)724-3396 | Fax: (563)724-3408

SPECIFICATIONS

The HWH® SpaceMaker®: Single Cylinder "Generator" Extension







NOTE: SPECIFICATIONS VARY FOR DIFFERENT MODELS.

SPECIFICATIONS FOR SHOWN MODEL	
WEIGHTS (lbs.)	
Mechanism Assembly (Frame/Cylinder)	112.00
Pump *	14.20
Gross Weight *	126.20
DIMENSIONS (in.)	
Width	33.37
Height	33.00
Length (Retracted)	50.00
Max. Extension	35.00
LOAD (lbs.)	800.00
PRIMARY APPLICATION	
Any Suitable Extension Frame Al	lowance

^{*} If coach is equipped with an HWH Leveling System, pump is included.